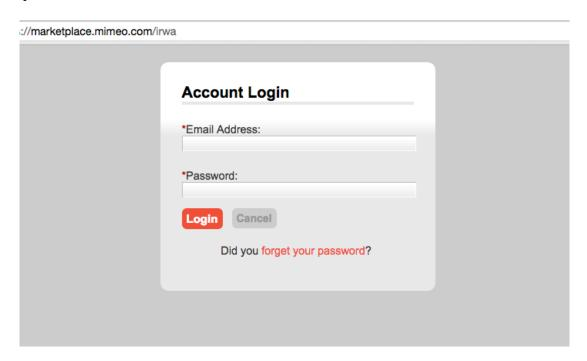
IRWA Marketplace

How to order course materials SOP

1. Go to:

http://marketplace.mimeo.com/irwainstructor

2. Login using IRWA provided information (your email address and assigned password). Contact Amir Vafamanesh at vafamanesh@irwaonline.org to receive your assigned password.



3. Click the appropriate Course Series (i.e. 100 Series)



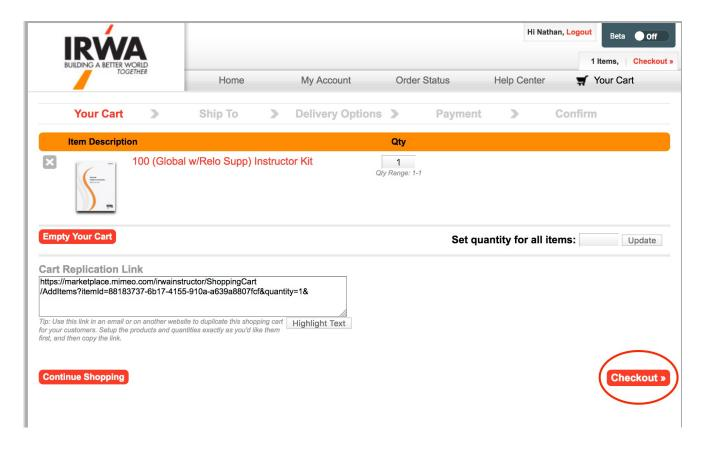
4. Click "add to cart" for instructor materials needed



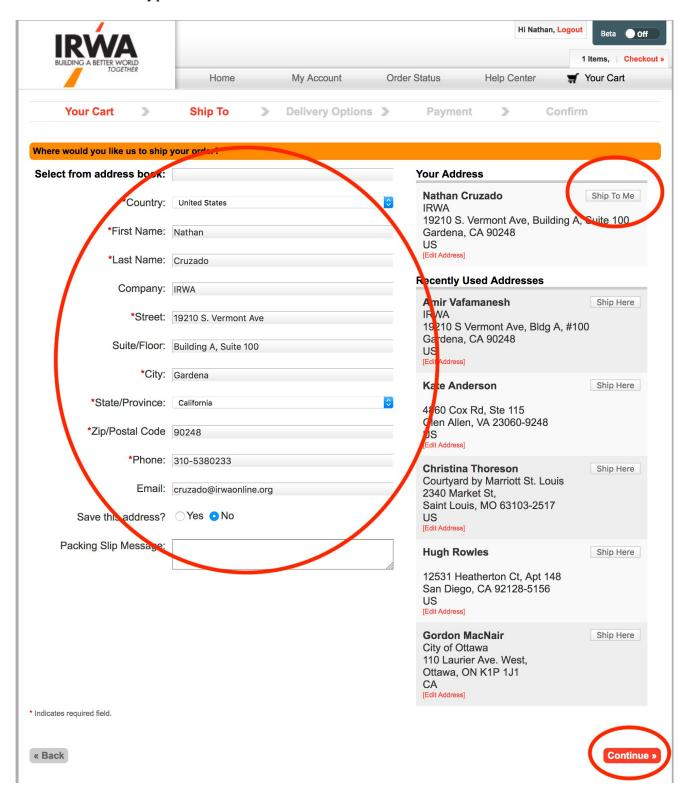
5. After material selections have been made, click the "checkout" button at the top of the screen.



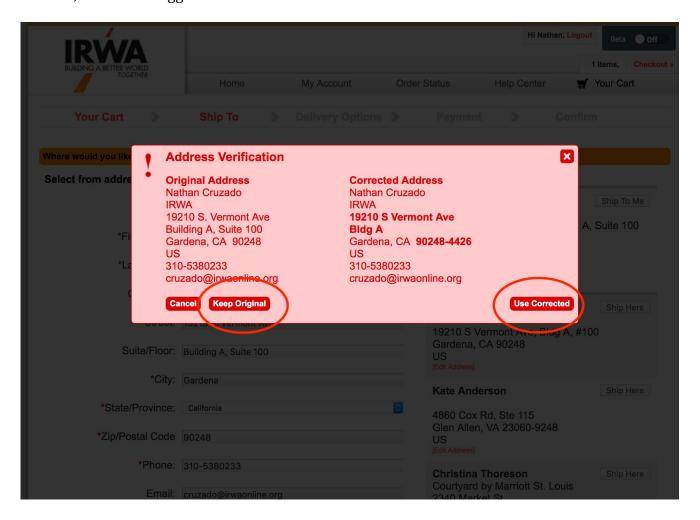
6. You will see an order confirmation screen, then click on the "Checkout" button at the bottom of the screen.



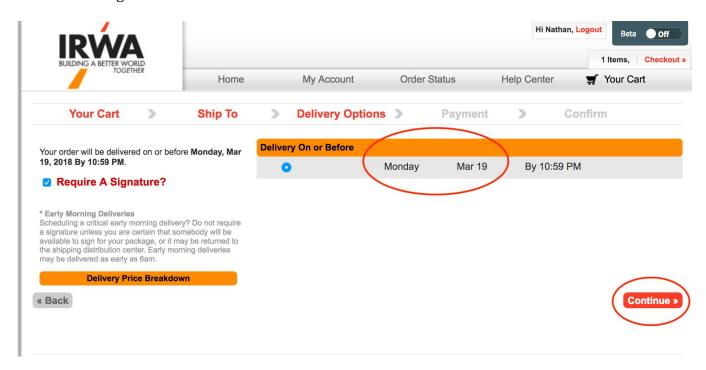
7. Either select or type the address that the materials need to be delivered to, then click Checkout.



8. You may be asked to verify the address. You may choose to use the original address you entered, or use the suggested corrected address.



10. You will see a confirmation screen which provides the expected delivery date of their order. After reviewing this information click the "Continue" button at the bottom of the screen.



11. Click the "Continue" button, the order will be completed.

